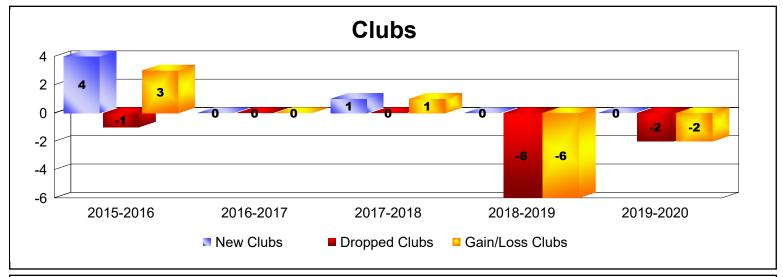
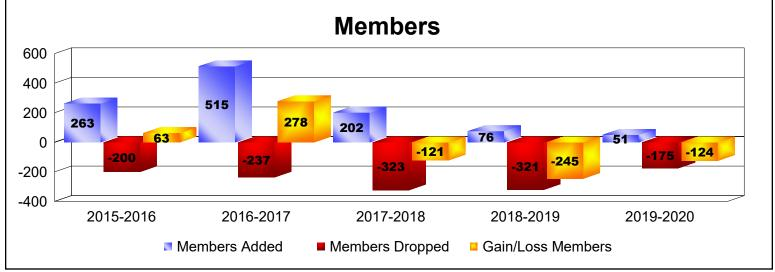
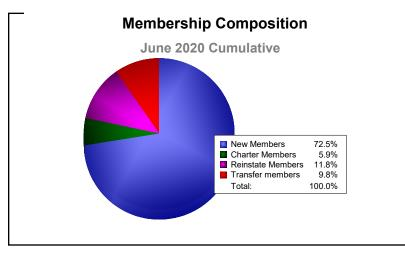
District F 4

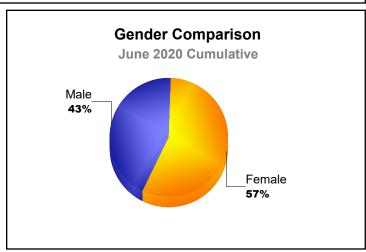
As of June 2020 Cumulative

Year	New Clubs	Dropped Clubs	Gain/ Loss Clubs	New Members	Charter Members	Reinstate Members	Transfer Members	Total Member Added	Total Members Dropped	Gain/ Loss Members
2015-2016	4	-1	3	150	85	26	2	263	-200	63
2016-2017	0	0	0	498	7	8	2	515	-237	278
2017-2018	1	0	1	138	37	19	8	202	-323	-121
2018-2019	0	-6	-6	55	0	18	3	76	-321	-245
2019-2020	0	-2	-2	37	3	6	5	51	-175	-124
Average	1	-2	-1	176	26	15	4	221	-251	-30









MBR0065 Page 1 of 1 7/7/2020 3:47:33AM